ALi Corporation (3041 TT) 1H20 Investor Conference

Aug. 17, 2020





1H20 Consolidated Income Statement

(Amounts in thousand New Taiwan Dollars except Earnings Per Share)	2H19	1H19		ΥοΥ	
Net sales	985,296	100%	994,469	100%	-0.9%
Cost of goods sold	(654,615)		(686,926)		-5%
Gross profits	330,681	34%	307,543	31%	8%
Operating expenses:					
Selling expenses	(41,486)		(59,115)		-30%
Administrative expenses	(95 <i>,</i> 886)		(109,552)		-12%
Research and development expenses	(353,664)		(416,297)		-15%
expected credit loss	10,140		6,057		
Total operating expenses	(480,896)		(578,907)		-17%
Operating income	(150,215)	-15%	(271,364)	-27%	-45%
Non-operating income and gain (expense & loss)	24,220		30,583		-21%
Income before income tax	(125,995)		(240,781)		-48%
Income tax (expense) benefit	26,269		45,157		-42%
Net income	(99,726)		(195,624)		-49%
Earnings Per Share (in New Taiwan Dollars)	(0.52)		(1.04)		

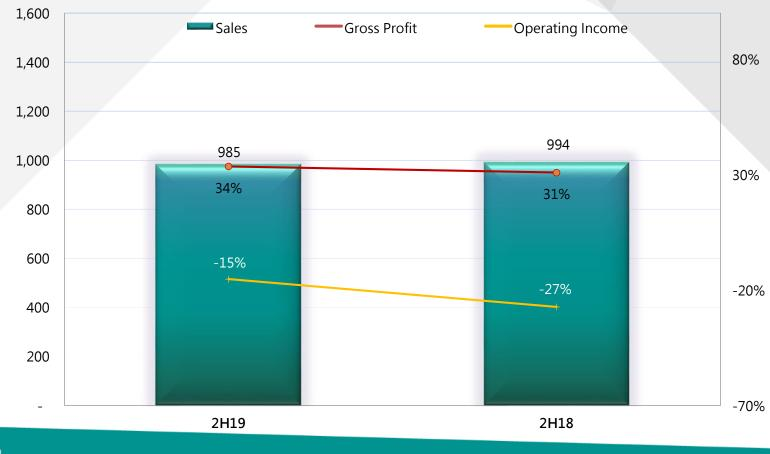
Public

ALI.

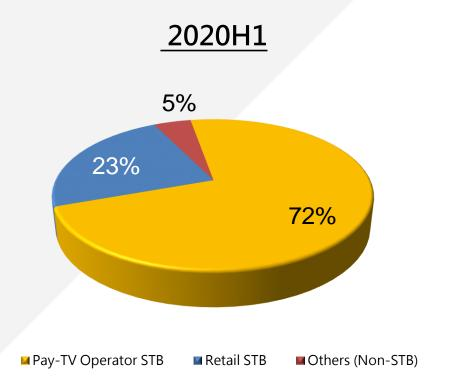
1H20 Consolidated Quarterly Results

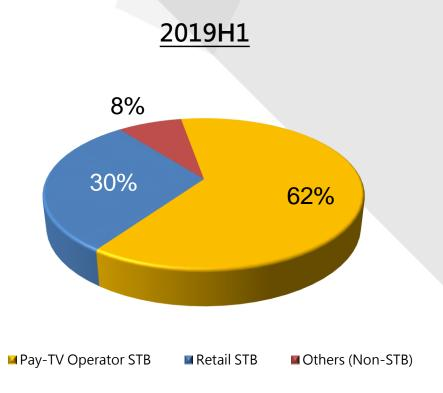
- 1H20 revenue reached NT\$ 985million, YoY -0.9%
- Gross profit was NT\$ 331 million, GM from 31% to 34%
- Operating loss was NT\$ 150 million, OPM from -27% to -15%

NT\$ million



Revenue Composition





2019 Consolidated Balance Sheet

(Amounts in thousand New Taiwan Dollars except Key Indices)

Selected Items from Balance Sheet	Jun 30, 2020	Dec 31, 2019	Jun 30, 2019	
Cash, cash equivalents and investments				
in marketable financial instruments	1,774,386	1,885,507	1,995,284	
Notes and accounts receivable	120,246	215,151	182,488	
Inventory (net)	342,613	204,225	214,779	
Other current assets	148,224	143,933	158,257	
Total current assets	2,385,469	2,448,816	2,550,808	
Long-term Investments	68,035	69,101	72,376	
Net PP&E	579,951	589,198	629,744	
Intangible assets	79,807	123,791	169,200	
Other assets	765,358	755,874	730,367	
Total assets	3,878,620	3,986,780	4,152,495	
Notes and accounts payable	261,409	196,726	265,802	
Other current liabilities	413,807	444,077	397,808	
Non-current liabilities	7,090	11,242	19,865	
Total liabilities	682,306	652,045	683,475	
Total shareholders' equity	3,196,314	3,334,735	3,469,020	
Key Indices				
A/R Turnover Days (net)	31	40	37	
Inventory Turnover Days (net)	76	72	67	

ALi.

Public

Thank You

